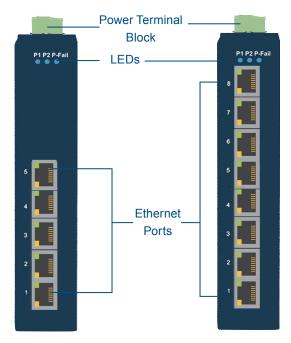
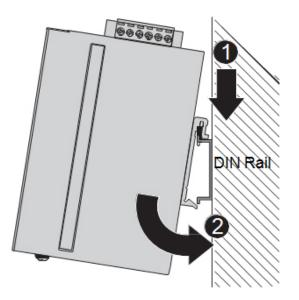
Product Overview

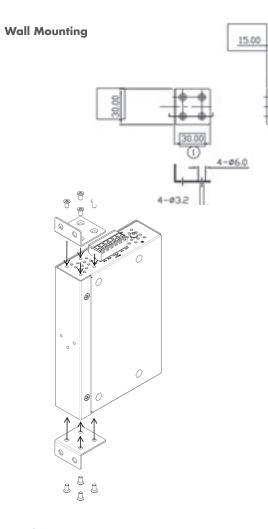


Hardware Mounting

DIN Rail Mounting

1

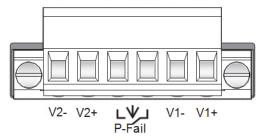




2 Terminal Blocks

Terminal	Description		
V2-	Power Input 2 (DC Ground)		
V2+	Power Input 2 (12 to 48VDC)		
P-Fail	Power Fault Relay		
P-Fail	Power Fault Relay		
V1-	Power Input 1 (DC Ground)		
V1+	Power Input 1 (12 to 48VDC)		

12 to 48 VDC (10.8 to 52.8 VDC) redundant dual inputs



Wire Gauge: 12 - 24 AWG (3.31 - 0.205 mm) Torque: 7 1b-in

NOTE: P-Fail Relay is closed if both power input ports are powered. The default is open.

3 LED Status

LED	Color	State	Description
P1	Green	On	Power input 1 is active
		Off	Power input 1 is inactive
P2	Green	On	Power input 2 is active
		Off	Power input 2 is inactive
P-Fail	Red	On	Power input 1 or 2 is inactive
		Off	No Power or power is applied to both inputs
Link/Active (1-5) or (1-8) Greer	Green	Flash- ing	Link established
		Blinking	Data passing
		Off	Not connected to network
		On	Ethernet port in Full Duplex
	Yel- low	Flash- ing	Collisions of packets occurring
	1010	Off	Ethernet port in Half Du- plex or not connected to the network

Troubleshooting

If no LEDs light up, verify that the power supply connections are solid and that power is present on the output of the power supply.

Use the LED table to verify that power is present, a link is established, data is being transmitted, and to verify port speed.

If data does not pass and cable connections have been verified, contact your Network Administrator to validate that the network connection is good.

Features

- Unmanaged, Plug and Play switches
- 10/100Mbps Auto-Negotiation
- MDI/MDIX Auto Crossover
- Full duplex/Half duplex flow control to
- ensure tcompatibility of legacy devices
- Broadcast storm protection
- IP30 rating
- Redundant Power inputs 12-48VDC(10.8 to
- 2.8VDC)
- with Power Fail Relay
- Wide operating temperature support
 - SE205-T, SE208-T (-40 to +75°C)
 - SE205, SE208 (-10 to +60°C)





1-888-948-2248 | Europe: +353 91 792444 advantech-bb.com

Recommended Accessories

Power Supply MDR-10-12

Ethernet Cable

C5UMB3FBG

707 Dayton Road | PO Box 1040 | Ottawa, IL 61350 Phone: 815-433-5100 | Fax: 815-433-5109 www.advantech-bb.com | E-mail: support@advantech-bb.com QUICK START



SE205, SE205-T, SE208, SE208-T

Industrial Unmnaged Ethernet Switches

Before you begin, be sure you have the following:

- + SE205, SE205-T, SE208, SE208-T
- + DIN Rail Mount Bracket (Installed)
- + Wall Mount Bracket
- + Power Supply (not included)

